Swing frame manufacturing

Catalog

Instant Access **Display Solutions**

Store Fixturing

Visual Merchandising

Visual Communications

More Choices. More Solutions.




Because Change Is Inevitable.







Swingframe is a division of Access Display Group, Inc.



Swingframe Mfg. *A Division Of* Access Display Group, Inc.

Because change is inevitable...



Swingframe Manufacturing is proud to announce Access Display Group, Inc., our new corporate name. This name change reflects the growing and evolving products and services we present to the marketplace. Swingframe Mfg. remains a division and core brand.

Since 1992, Swingframe has earned a reputation for...



DESIGN SERVICES

Our experienced design team will help you create a display product that both functions properly for your application as well as enhance your interior decor.

CUSTOMER SERVICE

Our friendly and knowledgeable customer service team will ensure that the product being ordered is the right fit for your application and placing your order is effortless.

FAST TURN-AROUND TIME

Our production and shipping departments will ensure that your products are ready to meet your schedule. Prompt delivery is just as important as the product itself.

FULFILLMENT CAPABILITIES



We can manufacture and warehouse your finished display products and ship as needed. Whether it's a single item, large volume or national rollout, Swingframe Mfg. can help you manage your program.

Where you'll find our display products in action:

- Retail / Department Stores
- Government Agencies
- Corporate Offices
- Healthcare / Hospitals
- Senior Living Centers
- ► Museums
- Schools & Universities
- Movie Theaters
- Malls / Shopping Centers
- Sports & Entertainment
- ► Hotels / Lodging
- Resorts / Casinos
- Hospitality / Restaurants
- Trade Shows / Exhibits
- Banks / Credit Union
- Financial Services
- Real Estate Agencies
- Photography Studios
- ➤ Showrooms
- Advertising Agencies
- Institutions
- Residential Housing
- Cruise Ships
- Military Facilities
- Amusement Parks
- ► Galleries
- Convention Centers
- Transportation Terminals

151 South Main Street, Freeport, New York 11520 Toll Free: 877-794-6499 / Tel: 516-867-1770 / Fax: 516-867-7073 Email: info@swingframe.com / Website: www.swingframe.com



Table Of Contents

- 4-5 | The Swingframe Advantage
- 6-7 | New Products Lightboxes
- 8-10 | Classic Poster Swingframes
- 11-13 | Wide-Face Poster Swingframes
- 14-15 | Classic Poster Swingframe with Header
- 16-17 | Wood 361 Poster Swingframes
 - 18 | Wood 362 Poster Swingframes -Large Format
 - 19 | Wood 353 Poster Swingframes
- 20-23 | Designer Metal Shadowboxes
- 24-25 | Designer Wood Shadowboxes
- 26-27 | Designer Metal Bulletin Boards
- 28-29 | Designer Wood Bulletin Boards
- **30-31** | Designer Metal Letterboards
- 32-33 | Designer Wood Letterboards
- **34-35** | Movie Poster Swingframes
 - 36 | Metal Newspaper Swingframes
 - **37** | Wood Newspaper Swingframes
- 38-39 | Classic SwingStand Signholder
 - **40** | Bulletin Board & Letterboard SwingStand Signholder
 - 41 | Freestanding Poster Frame & Signholders
- 42-43 | Top/Side Loader Frames
- 44-45 | SwingSnap Front Loading Poster Frames
- 46-47 | Outdoor Poster Swing Cases
- 48-49 | Outdoor Letterboard Swing Cases
 - 50 | Swing Panel Displayers
- 51-53 | Design Services
- 54-55 | Design Options Specifier


We invite you to visit our newly designed website...



- This catalog features just a few of the many display products that Swingframe Mfg. designs, builds, and distributes. Now you can see all of our products online.
- Get detailed information and more product photos for all our displays.
- Download products sheets and pricing.
- See a gallery of custom designed solutions and ideas to help meet your display needs.
- Designed to be customer friendly. Easy to navigate.



Visit www.Swingframe.com For more choices and more display solutions.



The Swingframe Advantage



Swingframes can be found everywhere. Listed are some of the thousands of companies that have discovered the Swingframe Advantage.

Retail Environments

- Ann Taylor Loft
- ►Baby Phat
- ► Jones Retail Group
- Bath & Body Works
 Federated Department Stores
- ►JC Penny
- ►Annie Sez
- ► Aerosoles
- Zales CorporationSaks Fifth Avenue
- Sprint Nextel
- ►Vitamin World
- ► Mall Of America
- ►1-800 Flowers.com
- ►AT&T Wireless
- Cricket Communications

Restaurants / Food Service

- Chili'sIHOP Restaurants
- ►TOGO's
- ► Taco Bell
- Macaroni Grill
- ► Houston's
- ►Domino's
- Papa John's Pizza
 Ben & Jerry's
- ► Applebee's McDonald's
- ► Chock Full O'Nuts
- ►Baskin Robbin's
- ►Wolfgang Puck

Transportation

►Amtrak

4

- American Airlines (AA Clubs)
- United Airlines (Red Carpet Clubs)
- Delta Airlines (Crown Clubs)
- New York Water Taxi

Financial Institutions

- ► Washington Mutual
- ➤Kiplinger Financial
- Price Waterhouse Cooper
 Prudential Center Boston
- ► Teachers Federal Credit Union

Real Estate

- ► Century 21 ►Remax
- ► Coldwell Banker

Entertainment

- ► Disney World
- ► Universal Studios
- Meadowlands Sports Complex Cedar Point Amusement Park
- ► Hershey Park
- Sony Playstation
 PNC Park
- Nintendo of America
- ►Lowes Cineplex
- Sony TheatresIMAX
- ► Century Theaters
- ► Passport Voyages

Military / Government

► The Pentagon

- ARMY National Guard
 ARMY Corp Engineers
 AIR FORCE Recruitment Centers
- ►NAVY Exchange
- ►MARINE Corps
- ►INS Homeland Security
- US Postal Service
 US Forest Service

Lodging & Hospitality

- ► Hilton Hotels
- ► Foxwoods Casino ► Harrah's Entertainment
- ► The Palms Casino
- ►Days Inn
- Holiday Inn
- Courtyard By Marriot
- ►Raddíson
- New York, NY Hotel & Casino
- Marriot Resorts
 Princess Cruise Lines
- Royal Carribbean Cruise Lines

Because Change Is Inevitable

- Norwegian Cruise Lines
 Double Tree Hotels
- ►Comfort Inn

- Healthcare / Hospitals
- ► Kings Daughter's Medical Center
- Lucile Packard Children's Hospital
- Mount Sinai Medical System
- Memorial Sloan-Kettering Cancer Ctr.

Massachusetts Institute of Technology

VA Hospitals

Cultural Centers

Harvard University

Clemson University

Kentucky University

University of Missouri

Corporate Offices

► Ford Motor Company

► AMF Bowling

► Kodak Imaging

MTV Networks

► Warner Brothers

► Fox Movie Studios

► The Advertising Council

Champion International Reebok International

► Rolls Royce Corporation

Brown & Williamson

Tiffany & Co.TIME, Inc.

Sacred Heart University

Indiana University

► UCLA

► AARP

►USAA

➤Siemens

Raytheon

► ESPN

► Rolex

►YMCA

- ► California Science Museum
- ►NC Museum of History
- ► Carnegie Museum of History Kennedy Center
 Oregon Science Museum
 Orlando Science Museum

Educational Institutions

No other frame and display system can offer the flexibility and design possibilities that Swingframe Mfg. offers. The patented, swing-open, multi-purpose display system provides a wide-range of visual display product solutions for a multitude of applications.

What makes the Swingframe System unique?

SIMPLICITY -

Concealed hinges and a hidden Gravity Lock provide a simple swing-open feature for quick and easy change of all kinds of printed materials, signage and merchandise. The beauty of Swingframe displays is that there is no visible hardware exposed. You can't tell that the frame can swing-open! Along with our easy to use Z-bar hanging/mounting methods, our displays will more that meet your expectations.

VERSATILITY -

The Swingframe system was designed to be adaptable for numerous product categories utilizing the swing-open feature including; Wall Mounted Poster Sign Holders, Shadow Boxes, Floor Stands, Directories, Message Boards and Light Boxes. Besides offering numerous standard sizes, the flexibility of our system allows us to build custom sizes quickly and cost effectively without minimum quantities.





MORE CHOICES -

Different environments require different solutions. Swingframes come with a wealth of choices and options that can fit a vast range of interior project designs and applications. Although we offer our own custom designed metal and wood profiles, the Swingframe system was designed so that it can use thousands of readily available metal and custom picture frame mouldings. This provides you with an endless array of styles, colors, finishes....more choices to help meet your interior design challenges.

QUICK TURNAROUND -

With our own stock of standard, popular profiles and the availability of custom picture frame mouldings from a reliable network of distributors, we can deliver what you need, on time, including prototypes.





New Products - Look At Our Bright Side!

Illuminated display systems with more styles and features to enhance your interior decor.



Swingframe Backlit Decor Ligthbox Large Format: 6' x 4' x 5" Depth





Visit Swingframe.com for models, styles, pictures and detailed information



Designer White Swingframe Backlit Lightboxes 6' x 2' signage promoting brand identity



Designer Metal Profile Satin Silver Frame With Decorative Border Large Format: 4' x 8' & 6' x 6'



Edge-Lit • Back-Lit • Swing Open • Swing Snap • Slide In

No other lightbox manufacturer offers more standard and custom metal & wood profile styles, colors and finishes for your interior projects. To order or discuss your specific project call our ADG Design Services Specialists at 877-794-6499



Triple Matboard Design Insert Size: 14" x 18"

DECOR BACK-LIT LIGHTBOXES

Our patented Swingframe backlit lightboxes are in a class of their own. Choose from a beautiful collection of metal and wood mouldings or customize the display to match your interior setting.

These lightboxes are 4 7/8" in depth

Linkable T4 fluorescent bulbs are easy to replace and last up to 16,000 hours

UL Listed electrical components

Walnut Wood Profile Complimentary Matboard Insert Size: 22" x 28"

New Technology Edge-Lit SLIM PANEL LIGHTBOXES!

Give your illuminated advertising, photos, graphics, menus, and signage, the frame style that fits your interior design applications.

We offer the latest in Slim Panel Edge-Lit Technology where depths vary from 1 3/4" to 2 3/4" deep.

1/4" thick acrylic panel engraving technology


Even light distribution with no hot spots

UL Listed electrical components

Two Edge-Lighting Systems Available:

- T4 FLUORESCENT BULBS / 16,000 hours
- Low maintenance and easy to replace
- CCFL COLD CATHODE FLUORESCENT LIGHTING
- 75% more energy efficient / 30,000 hours





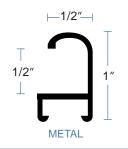
Large Format 24" x 60" 2 1/2" Wide White Wood Profile



Swing-Open and slide-in your poster







Classic Poster Swingframes

Repositionable adhesive tapes provide easy poster placement and removal

MOT

MOTWO

TWOME

This traditional style metal frame, with its decorative beveled matboard, presents a classic look that can fit comfortably into any interior environment. The patented swing-open feature allows the rapid change of posters, graphics and photographs.



Profile: Polished Black Matboard: Arctic White Insert Size: 22" x 28"







Polished Silver

-







8





- Six anodized finishes
- Narrow profile: offers 1 3/8" overall off the wall depth
- ► 18 standard poster sizes
- Decorative Matboard: (Choice of Arctic White, Raven Black, Medium Gold or Silver)
- Strong lightweight acrylic provides a clear viewing window
- ► Standard insert thickness up to 1/16"

Swingframes are perfect for a multitude of applications and markets including: Retail, Corporate, Exhibit, POP, Institutions, Education, Entertainment, Hospitality, Financial, Government



STANDARD SIZES

The sizes shown refer to the insert size 8¹/₂ x 11 20 x 30 11 x 14 24 x 30 11 x 17 24 x 36 14 x 22 24 x 48 16 x 20 27 x 41 18 x 24 30 x 40 20 x 24 36 x 36 22 x 28 36 x 48 24 x 24 37 x 57

Vertical or Horizontal orientation

For additional sizes, visible area and outside frame dimensions, see price and specifications guide or visit our website



 Gravity locking system allows Swingframes to be securely closed while hidden from view (Patent Pending).





IT'S THAT SIMPLE





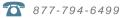
Patented swing-open system features concealed hinges and Gravity Lock

Installs easily... Mounting hardware included

Change & Replace posters in seconds

Profile: Polished Silver Matboard: Raven Black Insert Size: 24" x 36"

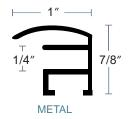







► Wide-Face Poster Swingframes

No MatBoard required. Enhance your interior decor with this contemporary style frame. Its popular 1" slightly curved profile face is simple and clean in appearance, perfect for quick changing posters, graphics and photographs

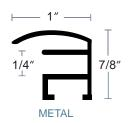


(11)

Profile: Satin Black Insert Size: 40" x 60"



► Wide-Face Poster Swingframes





Polished Gold



Polished Silver





PRODUCT INFO

- ► Six anodized finishes
- ► Narrow profile: offers 1 3/8" overall off the wall depth
- ► 18 standard poster sizes
- Strong lightweight acrylic provides a clear viewing window
- Standard insert thickness up to 1/16"

COMMON APPLICATIONS

Promotional Posters, Directory & Information Displays, Directional Signage, Menu & Elevator Displays, Announcements, Advertising, Photo and Wall Art



SWINGFRAME Patented Multi-Purpose Display System

Patented swing-open system features concealed hinges and Gravity Lock

Installs easily... Mounting hardware included

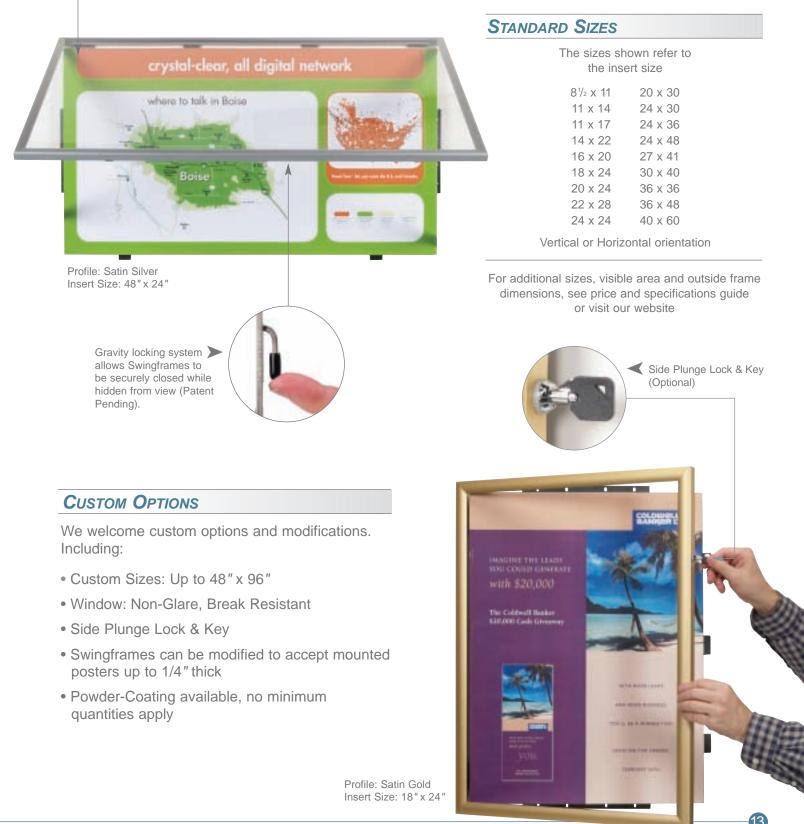
Change & Replace posters in seconds



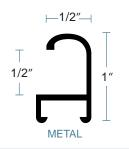




Repositionable adhesive tapes, along with metal graphic grippers provides easy poster placement and removal



877-794-6499



Classic Poster Swingframe With Header

Sometimes posters, graphics and signage could use additional attention. Whether it's used as a marketing tool or you simply want to brand your company logo or slogan, these changeable header panels let you decide what needs emphasis.








14





Profile: Satin Gold Insert Size: 22" x 28" Matboard Color: Medium Gold



Patented swing-open system features concealed hinges and Gravity Lock

Installs easily ... Mounting hardware included

Change & Replace posters in seconds

25% OFF GOLD SALE

PRODUCT INFO

- Six anodized finishes
- ► Narrow profile: offers 1 3/8" overall off the wall depth
- ► 6 standard poster sizes
- Decorative Matboard: (Color compliments frame finish)
- Repositionable adhesive tapes allow for easy poster placement and removal
- Standard insert thickness up to 1/16"
- Strong lightweight acrylic provides a clear viewing window
- ► 6" high removable acrylic header
 - Black or White acrylic panels
 - Standard vinyl lettering in Black or White



Profile: Satin Silver Insert Size: 22" x 28" Custom Profile 15: Primary Red Insert Size: 22" x 28" Custom Matboard: Indigo



CUSTOM OPTIONS

We welcome custom options and modifications. Including

- Custom Sizes: Up to 40" x 60"
- Custom vinyl lettering fonts & colors
- Provide your own header artwork background
- Window: Non-Glare, Break Resistant, **Tempered Glass**
- MatBoard: 60+ Popular Colors
- Side Plunge Lock & Key
- Swingframes can be modified to accept mounted posters up to 1/4" thick



Classic Swingframes with Headers are ideal for a broad range of interior applications, including: Retail Stores, Corporate Facilities, Tradeshows and Exhibits, Hotels, Restaurants and Financial Institutions

See color specifier on pages 54-55

BRAND YOUR SWINGFRAME!

Send us your logo / graphics, slogan or other copy to create an impactful brand identity



Matboard Color: Raven Black

Headers can be replaced or updated as needed. No tools required! Swing-Open door, slide header in or out and swing close.

STANDARD SIZES

The sizes shown refer to the insert size

| 22 x 28 | 27 x 41 |
|---------|---------|
| 24 x 30 | 30 x 40 |
| 24 x 36 | 36 x 48 |

Vertical or Horizontal orientation

For additional sizes, visible area and outside frame dimensions, see price and specifications guide or visit our website



WOOD

Wood 361 Poster Swingframes

This natural wood frame is an unadorned well proportioned profile. Rubbed to a soft satin lustre, its 10 contemporary finishes will compliment any interior while allowing posters, graphics, signage or photographs to be replaced easily and often.





Rich Walnut



Natural Clear








White Wash



Black



Wood Profile: Cherry Insert Size: 30" x 40"

PRODUCT INFO

- ➤ Ten contemporary wood finishes
- ► Narrow profile: offers 1 1/2" overall off the wall depth
- ► 18 standard poster sizes
- Strong lightweight acrylic provides a clear viewing window
- ► Repositionable adhesive tapes, along with metal graphic grippers provide easy poster placement and removal
- Standard insert thickness up to 1/16"

Wood Profile: Honey Pecan Insert Size: 22" x 28"



Display System

Patented swing-open system features concealed hinges and Gravity Lock

Installs easily... Mounting hardware included

Change & Replace posters in seconds





Optional side plunge lock is positioned behind the profile keeping the swing open feature hidden

STANDARD SIZES

| The sizes shown refer to the insert size | | |
|--|---------|--|
| 8 ¹ / ₂ x 11 | 20 x 30 | |
| 11 x 14 | 24 x 30 | |
| 11 x 17 | 24 x 36 | |
| 14 x 22 | 24 x 48 | |
| 16 x 20 | 27 x 41 | |
| 18 x 24 | 30 x 40 | |
| 20 x 24 | 36 x 36 | |
| 22 x 28 | 36 x 48 | |
| 24 x 24 | 40 x 60 | |
| | | |

Vertical or Horizontal orientation

For additional sizes, visible area and outside frame dimensions, see price and specifications guide or visit our website

Wood Profile: Natural Clear Insert Size: 20" x 30" Matboard Color: Moss



17

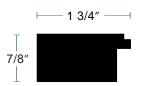
Wood Profile: Walnut Insert Size: 36" x 48" Matboard Color: Sand

CUSTOM OPTIONS

We welcome custom options and modifications. Including:

- Custom Sizes: Up to 48" x 96"
- Window: Non-Glare, Break Resistant, Tempered Glass
- MatBoard: 60+ Popular Colors
- Side Plunge Lock & Key
- Swingframes can be modified to accept mounted posters up to 1/4" thick

Wood Swingframes are ideal for a broad range of interior applications including: Retail Stores, Corporate Offices, Exhibits and Hospitality



Wood 362 Poster Swingframes - Large Format

Make a BIG impression with your advertising and promotional materials. This natural solid wood profile creates a bold look for small sizes and is an ideal choice for displaying large-format posters, graphics or signage.

WOOD

Honey Pecan White Wash









Dark Mahogany





Rich Walnut



Insert Size: 40" x 60'

SIZES FOR 362 AND 353

The sizes shown refer to the insert size

| *8½ x 11 | 20 x 30 | *24 x 60 | 36 x 36 | 40 x 60 | |
|-----------|---------|----------|----------|----------|--|
| *11 x 14 | 22 x 28 | *24 x 72 | 36 x 48 | *48 x 48 | |
| * 11 x 17 | 24 x 24 | *24 x 84 | *36 x 60 | *48 x 60 | |
| *14 x 22 | 24 x 30 | *24 x 96 | *36 x 72 | *48 x 72 | |
| *16 x 20 | 24 x 36 | 27 x 41 | *36 x 84 | *48 x 84 | |
| 18 x 24 | 24 x 48 | 30 x 40 | *36 x 96 | *48 x 96 | |
| 20 x 24 | | | | | |
| | | | | | |

Vertical or Horizontal orientation *Denotes Sizes Only Available With 362 Profile **Denotes Sizes Only Available With 353 Profile

For additional sizes, visible area and outside frame dimensions, see price and specifications guide or visit our website

PRODUCT INFO FOR 362 AND 353

- Eight contemporary 362 wood finishes
- ► 362 Narrow profile: 1 3/4" overall off the wall depth
- Seven popular 353 wood finishes
- ► 353 Narrow profile: 1 7/8" overall off the wall depth
- Strong lightweight acrylic provides a clear viewing window
- Repositionable adhesive tapes, along with metal graphic grippers provide easy poster placement and removal
- Standard insert thickness up to 1/16"





be securely closed

(Patent Pending).

Patented Multi-Purpose Display System

Patented swing-open system features concealed hinges and Gravity Lock

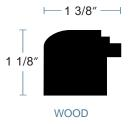
Installs easily... Mounting hardware included


Change & Replace posters in seconds



► Wood 353 Poster Swingframes

Bold and Beautiful. The #353 wood frame profile has a contemporary three-step design that features the beauty and strength of solid ramin wood and comes in a variety of stained finishes that's rubbed to a soft lustre.





Wood Profile: Marine Blue Insert Size: 18" x 24"







Honey Maple





CUSTOM OPTIONS FOR 362 AND 353

We welcome custom options and modifications. Including:

- Custom Sizes: Up to 48" x 96"
- Window: Non-Glare, Break Resistant, Tempered Glass
- MatBoard: 60+ Popular Colors
- Side Plunge Lock & Key
- Swingframes can be modified to accept mounted posters up to 1/4" thick

Wood Swingframes have numerous interior applications, including: Retail Store Fixtures, Museums & Exhibits, Corporate Offices, Financial, Hospitality and Healthcare Facilities



Wood Profile: Mahogany Matboard Color: Raven Black Insert Size: 24" x 36"

Rich Walnut



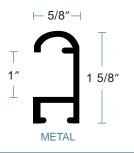




Opaque Black



Marine Blue



Designer Metal Shadowbox Swingframes

Uniquely designed, the Swingframe shadowbox display case comes with a swing-open front frame that uses a contemporary 1-5/8" deep round profile design. The front metal frame door is attached to a laminated wood box that can hold and display all kinds of merchandise, objects and dimensional items for a wide-range of interior applications.



Satin Black









Light Gold



- ► Four popular metal finishes
- ▶ Interior Useable Depths: 1", 2", 3", 4"
- ► 12 standard shadowbox sizes
- Decorative Matboard:
 Color compliments frame finish
- ► Interior Box Finish:
 - Choice of White or Black Melamine
- Exterior Box Finish:
 Laminate compliments frame finish
- Break Resistant Acrylic provides a clear viewing window

Designer Metal Shadowboxes, either surface mounted or wall inset can display a limitless range of dimensional items including: Apparel, Electronics, China, Hardware, Home Goods, Jewelry, Sports Equipment and Art objects



Be Creative! Just swing-open an empty shadowbox, let your imagination fly and start creating and displaying. Your products & objects never looked so good.





SWINGFRAME Patented Multi-Purpose Display System

Patented swing-open system features concealed hinges and Gravity Lock

Installs easily... Mounting hardware included

Change & Replace items/merchandise in seconds

Gravity locking system allows Swingframes to be securely closed while hidden from view (Patent Pending)



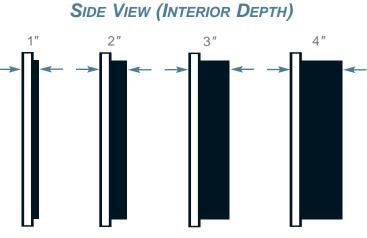


Over 40 textured & themed backing boards available

Swingframes Shadowboxes have numerous interior display applications for:

Product Displays, In-Store Merchandising, Collectibles & Memorabilia Museum & Exhibit Presentations Showroom Displays Directories Menu Showcases

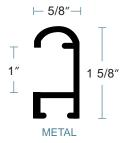




Overall Exterior Depth: 1 1/8" Larger Than Interior Depth

| STANDARD SIZES | |
|----------------|------------------------------|
| The sizes sh | nown refer to |
| interior box | dimensions |
| 16 x 20 | 24 x 36 |
| 18 x 24 | 24 x 48 |
| 20 x 24 | 30 x 30 |
| 20 x 30 | 36 x 36 |
| 22 x 28 | 30 x 40 |
| 24 x 24 | 36 x 48 |
| | 36 x 48 ontal orientation |

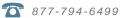
For additional sizes, visible area and outside frame dimensions, see price and specifications guide or visit our website

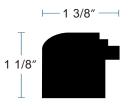


Designer Metal Shadowbox Swingframes









WOOD

Designer Wood Shadowbox Swingframes

You will love the look of this Designer Wood Shadowbox Swingframe display. The swing-open front frame is built with a pleasing 1 1/8" deep contemporary, bold three step profile design and attached to a laminated wood box that can be used to hold and display all kinds of merchandise, objects and other dimensional items for an array of interior applications.

Coffee Brown Honey Maple Cherry Walnut Mahogany Shadowbox Interior: 22" x 28" x 3" Deep Opaque Black Finish: Opaque Black / Matboard: Raven Black



Patented swing-open system features concealed hinges and Gravity Lock

Installs easily...

Mounting hardware included

Change & Replace items/merchandise in seconds

PRODUCT INFO

- ► Nine contemporary wood finishes
- ▶ Interior Useable Depths: 1", 2", 3", 4"
- 12 standard shadowbox sizes
- Decorative Matboard:
 Color compliments frame finish
- Interior Box Finish:
 Choice of White or Black Melamine
- Exterior Box Finish:
 Laminate compliments frame finish
- Break Resistant Acrylic provides a clear viewing window

Wood Shadowboxes, either surface mounted or wall inset, provide a broad range of interior display applications for: Retail Stores, Exhibits, Corporate Offices, Museums, Hospitality and Healthcare



 Gravity locking system allows Swingframes to be securely closed while hidden from view (Patent Pending)

STANDARD SIZES

The sizes shown refer to interior box dimensions

| 16 x 20 | 24 x 36 |
|---------|---------|
| 18 x 24 | 24 x 48 |
| 20 x 24 | 30 x 30 |
| 20 x 30 | 36 x 36 |
| 22 x 28 | 30 x 40 |
| 24 x 24 | 36 x 48 |

Vertical or Horizontal orientation

For additional sizes, visible area and outside frame dimensions, see price and specifications guide or visit our website



White Wash (370)

Marine Blue

A wider decorative matboard conceals the interior lighting which can be positioned on any or all four sides.



STANDARD FABRICS



For more choices, see color specifier on page 54-55





CUSTOM OPTIONS

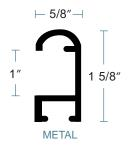
We welcome custom options and modifications. Including:

- Custom sizes & depths available
- Window: Tempered Glass
- Matboard: 60+ Popular Colors
- Side Plunge Lock & Key
- Natural corkboard mounted on 1/4" hardboard
- Fabric covering over natural corkboard mounted on 1/4" hardboard
- Interior lighting using UL listed T4 bulbs





25



Designer Metal Bulletin Board Swingframes

Not your typical enclosed industrial Cork Box! Our round top metal profile with decorative Matboard provides interiors with a contemporary style that's perfect for posting and replacing; notices, menus, posters, mandatory work postings, announcements – all kinds of printed materials.





STANDARD FABRICS



For more choices, see color specifier on page 54-55

CUSTOM OPTIONS

We welcome custom options and modifications. Including:

- Custom sizes
- Window: Tempered Glass
- Matboard: 60+ Popular Colors
- Side Plunge Lock & Key
- Fabric over Cork backing (See color specifier)

Visit Swingframe.com for more Bulletin Board models. These new Bulletin Board styles come standard with changeable headers, interior lights or a combination of both

ove

Custom

Colors

Available



Looking for More Frame Color Choices?

> Profile: Satin Silver Interior Cork: 24" x 36"

Illuminated or non-illuminated headers available on request. Comes in white or black panels.

YOUR MESSAGE

YOUR MESSAGE



SWINGFRAME Patented Multi-Purpose Display System

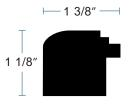
Patented swing-open system features concealed hinges and Gravity Lock

Installs easily ... Mounting hardware included

Change & Replace notices, menu's, posters, etc...







WOOD

Designer Wood Bulletin Board Swingframes

CAN A BULLETIN BOARD REALLY ATTRACT ATTENTION? Yes, if it's our new Series 353 Designer Wood Enclosed Bulletin Board Swingframes. The bold three step design features the beauty and strength of ramin wood in a variety of stained finishes rubbed to a soft luster. Beautify your interior environments with this attractive visual communication display.





Coffee Brown



Honey Maple







Marine Blue



Walnut



Whitewash (370)



Spruce Green (370)

28



Wood Profile: Cherry Matboard: Chaps Interior Cork: 24" x 36"



Patented swing-open system features concealed hinges and Gravity Lock

Installs easily... Mounting hardware included

Change & Replace notices, menu's, posters, etc...

PRODUCT INFO

- Nine contemporary wood finishes
- 12 standard bulletin board sizes
- Decorative Matboard:
 Color compliments frame finish
- ► Interior Useable Depth: 3/4"
- ➤ Overall off the Wall Depth: 2 5/8"
- 1/4" natural cork mounted on 1/4" hardboard
- Break Resistant Acrylic provides a clear viewing window

Wood Designer Bulletin Board Swingframes present an attractive communications display for Corporate Offices, Schools & Universities, Hotels, Restaurants, Hospitals, Showrooms, etc...

Gravity locking system allows Swingframes to be securely closed while hidden from view (Patent Pending).



STANDARD SIZES

The sizes shown refer to the interior corkboard dimensions

| 16 x 20 | 24 x 48 |
|---------|---------|
| 18 x 24 | 30 x 30 |
| 20 x 30 | 30 x 36 |
| 22 x 28 | 32 x 44 |
| 24 x 24 | 36 x 36 |
| 24 x 36 | 36 x 48 |

Vertical or Horizontal orientation

For additional sizes, visible area and outside frame dimensions, see price and specifications guide or visit our website



Wood Profile: Whitewash MatBoard: Cream



Wood Profile: Marine Blue MatBoard: Lapis Blue



Wood Profile: Coffee Brown MatBoard: Sable

CUSTOM OPTIONS

We welcome custom options and modifications. Including:

- Custom sizes
- Window: Tempered Glass
- Matboard: 60+ Popular Colors
- Side Plunge Lock & Key
- Fabric over Cork backing (See color specifier)


Visit Swingframe.com for more Bulletin Board models. These new Bulletin Board styles come standard with changeable headers, interior lights or a combination of both



Long lasting T4 lights come protected in durable aluminum housing



STANDARD FABRICS



For more choices, see color specifier on page 54-55

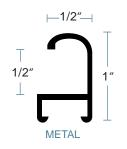
Optional Side Plunge Lock is positioned behind the profile, keeping the swing-open feature hidden



YOUR MESSAGE

Non-illuminated changeable panels available on request. Comes in White or Black panels.





Designer Metal Letterboard Swingframes

Some messages are more attractive than others. Swingframe's swing-open enclosed letterboards were designed to be decor friendly. Select from our standard metal finish combinations or from over 65 additional frame profile colors to create the right designer look for your message or directory board.





Satin Gold

30

SWINGFRAME Patented Multi-Purpose **Display System**

Patented swing-open system features concealed hinges and Gravity Lock

Installs easily ... Mounting hardware included

Change & Replace White Helvetica lettering in seconds

PRODUCT INFO

- Six anodized finishes
- 6 standard letterboard sizes
- Decorative Matboard:
 - Color compliments frame finish
- ► Narrow profile: offers 1 5/8" overall off the wall depth
- ► An attractive black felt letterboard with precision grooves allows for easy 3/4" White Helvetica letter and number insertion. (Letter Box Included)
- Break Resistant Acrylic provides a clear window

With its custom picture frame style, Designer Metal Letterboards are perfect for enhancing any interior. Including: Hotels, Healthcare, Institutions, Universities, Corporate Facilities and Lobbies



Gravity locking system allows Swingframes to be securely closed while hidden from view

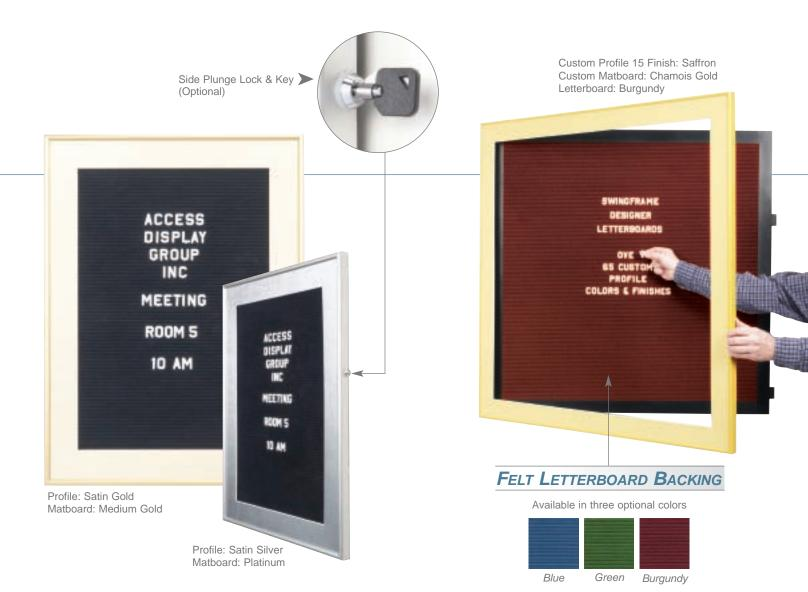
STANDARD SIZES

The sizes shown refer to interior letterboard dimensions

| 18 x 24 | 30 x 30 |
|---------|---------|
| 24 x 24 | 36 x 36 |
| 24 x 36 | 36 x 48 |

Vertical or Horizontal orientation

For additional sizes, visible area and outside frame dimensions, see price and specifications guide or visit our website



CUSTOM OPTIONS

We welcome custom options and modifications. Including:

- Custom sizes
- Window: Tempered Glass
- MatBoard: 60+ Popular Colors
- Side Plunge Lock & Key
- Felt Letterboard comes in three alternate colors
- Helvetica & Roman plastic letter/number sets are available in 1/2", 3/4", 1", 2", 3"

Visit Swingframe.com for more Letterboard models. Designer Letterboard styles come standard with changeable headers, interior lights or a combination of both.



Looking for More Frame Color Choices?



See color specifier on pages 54-55

over

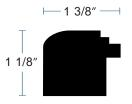




Long lasting T4 lights come protected in durable aluminum housing

Custom Profile 15 Finish: Hunter Green Custom Matboard: Grass Green Letterboard: Green

31



WOOD

Whitewash (370)

Designer Wood Letterboard Swingframes

FINALLY A LETTERBOARD DISPLAY WITH STYLE! These upscale enclosed swing-open wood letterboards with nine finishes to choose from will enhance any interior while allowing you to update messages daily.



lettering in seconds

PRODUCT INFO

- Nine contemporary wood finishes
- ► 6 standard letterboard sizes
- Decorative Matboard:
 Color compliments frame finish
- Narrow profile: offers 1 5/8" overall off the wall depth
- An attractive black felt letterboard with precision grooves allows for easy 3/4" White Helvetica letter and number insertion. (Letter Box Included)
- Break Resistant Acrylic provides a clear viewing window

With its custom picture frame look, Designer Wood Letterboards are perfect for enhancing any interior including, Hotels, Institutions, Universities, Corporate Offices, Lobbies, etc.





Gravity locking system allows Swingframes to be securely closed while hidden from view (Patent Pending).

STANDARD SIZES

The sizes shown refer to interior letterboard dimensions

| 18 x 24 | 30 x 30 |
|-------------------|--------------------|
| 24 x 24 | 36 x 36 |
| 24 x 36 | 36 x 48 |
| Vertical or Horiz | contal orientation |

For additional sizes, visible area and outside frame dimensions see price and specifications guide or visit our website



CUSTOM OPTIONS

We welcome custom options and modifications. Including:

- Custom sizes available
- Window: Tempered Glass
- Matboard: 60+ Popular Colors
- Side Plunge Lock & Key
- Felt Letterboard comes in three alternate colors
- Helvetica & Roman plastic letter/number sets are available in 1/2", 3/4", 1", 2", 3"

Visit Swingframe.com for more Letterboard models. Designer Letterboard styles come standard with changeable headers, interior lights or a combination of both.





Felt Letterboard Backing

Available in three optional colors

Blue Green Burgundy



Movie Poster Swingframes

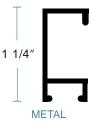
Contemporary, simple, flat face metal profile with its decorative beveled Matboard presents a striking presentation. This profile is perfect for movie posters, and can fit beautifully into any interior environment including; retail, corporate, exhibit, even residential. The swing-open feature allows for easy placement and rapid change of the most popular movie poster sizes.



► Movie Poster Swingframes With Headers

Changeable header panels adds the feeling of being at the theatre. Choose from three popular headers: Now Showing, Now Playing, Coming Soon or create your own.

NON-ILLUMINATED CHANGEABLE HEADERS ▼



⊢ 5/8″ −







We welcome custom options and modifications. Including:

- Custom Sizes: Up to 40" x 60"
- Window: Non-Glare, Break Resistant
- MatBoard: 60+ Popular Colors
- Side Plunge Lock & Key
- Swingframes can be modified to accept mounted posters up to 1/4" thick
- Custom vinyl lettering fonts & colors
- Provide your own header artwork




Movie Poster Swingframes can be seen at Theatres, Television / Movie Studios, Entertainment Centers and numerous Corporate Facilities



More models and details on Swingframe.com







Header storage available upon request

Standard 6" high illuminated headers comes in black vinyl

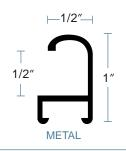
Neon-effect fluorescent bulbs shine through a diffuser to create an eye-catching poster display

Choice of four neon-effect bulbs: Blue, Red, Green or White






35



Metal Newspaper Swingframes

ALL THE NEWS THAT'S FIT TO SWINGFRAME! Now you can attractively display your newspapers and keep everyone informed whether it's the front page, sports section, comic strips, or company related news. Choose from a wide selection of attractive metal finishes to enhance your office or any interior space.



PRODUCT INFO FOR METAL/WOOD NEWSPAPERS

- Six anodized metal finishes
- Nine contemporary #370 wood finishes
- ► Metal profile: 1 5/8" overall off the wall depth
- ► Wood profile: 1 7/8" overall off the wall depth
- 7 popular newspaper sizes
- Decorative Matboard:
 - Color compliments frame finish
- ► Interior Useable Depth: 1/4"
- ► 1/4" natural cork mounted on 1/4" hardboard
- Strong lightweight acrylic provides a clear window





Gravity locking system allows Swingframes to be securely closed while hidden from view (Patent Pending).



Custom Profile 15: Cabernet Matboard: Lapis

Chicago Tribune

Vertical orientation

For additional sizes, visible area and outside frame dimensions, see price and specifications guide or visit our website

Looking for More Frame Color Choices?



See color specifier on pages 54-55

over



Satin Gold

► Wood Newspaper Swingframes

Display the latest headlines with this beautifully designed, enclosed newspaper frame. The simple step wood moulding design comes in a wide selection of satin luster stained wood finishes, complimenting any interior space. Swing-open and place a newspaper page or an entire section onto the bulletin board backing. Display it in restaurants, sports bars, coffee shops, restrooms, offices and homes.

→ 1 1/8" → 3/4"
WOOD



CUSTOM OPTIONS

We welcome custom options and modifications. Including:

- Custom sizes available
- Window: Tempered Glass
- Matboard: 60+ Popular Colors
- Side Plunge Lock & Key

HAVE A LOCAL NEWSPAPER YOU WANT TO DISPLAY? LET US KNOW THE SIZE AND WE'LL BUILD IT.



Display System

Patented swing-open system features concealed hinges and Gravity Lock

Installs easily... Mounting hardware included

Change & Replace newspapers in seconds



Side plunge lock (optional)



Wood Profile: Honey Maple Matboard: Rust



Whitewash







Coffee Brown



Honey Maple



Mahogany



Marine Blue



Opaque Black



Spruce Green




Walnut



Poster SwingStand Sign Holders

The Perfect Combination. Our Classic, Wide-Face & Wood 361 poster Swingframes mounted to an elegant, sturdy steel post. Swing-Open and instantly change your insert. All three styles truly make a beautiful impression wherever it stands.



38

Change and Replace Posters in Seconds!





Classic SwingStand Insert Size: 22" x 28" Finish: Polished Black Matboard: Arctic White

PRODUCT INFO FOR CLASSIC, WIDE-FACE, & WOOD 361

- Six frame/post finishes for Classic & Wide-Face SwingStands
- Ten contemporary wood frame finishes for Wood 361 SwingStands
- ► Single or Double-Sided frame design
- Decorative Matboard For Classic Model: 1 1/4" Visible Border (Arctic White, Raven Black, Medium Gold or Silver)
- Strong lightweight acrylic provides a clear viewing window
- Optional side plunge lock and key



BASE SPECIFICATIONS

- Broad tapered steel base provides strong stability
- ► Post Height: 34"
- ► Tube Diameter: 2"
- ► Base Diameter: 13 1/2"

Gravity locking system allows Swingframes to be securely closed while hidden from view (Patent Pending).







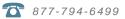
Wood 361 SwingStand Insert Size: 22" x 28" Wood Finish: Mahogany Post Finish: Black

Standard Sizes CLASSIC, WIDE-FACE & WOOD 361

The sizes shown refer to the insert size

Vertical or Horizontal orientation

For additional sizes, visible area and outside frame dimensions, see price and specifications guide or visit our website Wood Swingstand posts available in Satin Black or Satin Chrome



Bulletin Board & Letterboard SwingStand Signholders

When your messages and directories need to stand out, these SwingStand floor displays fit those requirements. The upscale design makes an attractive presentation wherever it stands, including: Hotels, Restaurants, Convention Centers, Corporate Facilities, Healthcare Centers, Auto Showrooms - any interior space.



- Single or Double-Sided frame design
- ► Decorative Matboard:
- Color compliments frame finish
- Break Resistant Acrylic provides a clear viewing window
- ► 1/4" natural cork mounted on 1/4" hardboard
- Gravity Locking system keeps frame securely closed

CUSTOM OPTIONS


STANDARD SIZES

- ► Custom sizes
- ► Side Plunge Lock & Key
- ► Fabric Colors:
 - See Color Specifier
- Sizes refer to interior cork 24 x 24 18 x 24 20 x 30 24 x 36 22 x 28



► Freestanding Poster Frames & Sign Holders

If your advertising, signs, and posters need to attract more attention, select one of our sturdy freestanding displays that can help make a noticeable difference. Choose from a broad-range of floor sign stands that best fits your application and environment.





SwingSnap Dual-Leg Floor Signholder

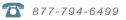


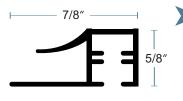
3 Tier Floorstand





Outdoor Heavy Duty Curb Sign Stand





METAL

Beveled-Style Top/Side Loader Frames

Easy to use and economical. These single sided metal sign poster frames allow you to drop in your posters from the top or slide them in from the side. The anodized aluminum frame has an attractive beveled profile with a narrow depth which hugs the wall. A hidden gap behind one side of the frame (top or side) accepts a mounted sign or graphic up to 1/4" thick.



PRODUCT INFO FOR BEVELED AND EURO

- ► Top or Side Load Slot
- ► Two anodized metal finishes
- Installs Easily: Punched holes in frame allows for easy mounting (hardware included)
- ► Beveled Style Profile:
 - 5/8" overall off the wall depth
 - Slot Opening: 5/16"
- ► Euro Style Profile:
 - 3/4" overall off the wall depth
 - Slot Opening: 9/16"
 - Top Filler Cap Included

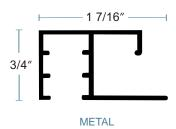
Top/Side Loaders are an easy choice for tight budgets and large scale projects including Retail stores, POP applications – all industries and markets that require changeable or permanent sign holders





Euro-Style Top/Side Loader Frames

Clean, simple design. Quick-changing display frame allows you to drop your poster in from the top or it can slide in from the side. Only 3/4" deep, this attractive flat metal profile with its anodized brush finish presents a contemporary "Euro" look.





Removeable Filler Cap included for Top or Side load slot opening

STANDARD SIZES

The sizes shown refer to the insert size 20 x 24 8½ x 11 24 x 48

| 0/2/11 | | = |
|---------|---------|---------|
| 11 x 14 | 22 x 28 | 27 x 41 |
| 11 x 17 | 24 x 24 | 30 x 40 |
| 14 x 22 | 20 x 30 | 36 x 36 |
| 16 x 20 | 24 x 30 | 36 x 48 |
| 18 x 24 | 24 x 36 | 40 x 60 |
| | | |

Vertical or Horizontal orientation

Brushed Silver

Brushed Black

For additional sizes, visible area and outside frame dimensions, see price and specifications guide or visit our website


CUSTOM OPTIONS

We welcome custom options and modifications. Including:

- Custom sizes
- Window: Clear, Non-Glare or Break **Resistant Acrylic**
- Hooks & Chains available for ceiling mount
- Custom powdercoat colors
- For cost efficiency, frames can be cut to size and shipped unassembled



Side Loading



SwingSnap[™] Mitered Corners, Front Loading Poster Frames

Economically priced, quick-changing print display frames allow you to effortlessly change posters and signage. All four sides of the snap frames are spring-loaded to "snap-open." The aluminum frame easily snaps shut tight and gives your posters a clean, even grip.



Easily changes your insert



SwingSnaps provide yet another instant access solution. The simplicity of this system extends itself to businesses in need of poster or print changes. These front loading solutions are popular for Visual Merchandising & Point Of Purchase display applications.

Visit www.Swingframe.com for more models, styles, pictures and detailed information



Polished Silver

Satin Gold

Free Checking

Satin Silver





STANDARD SIZES FOR ALL 4 MODELS

The sizes shown refer to the insert size

| *8½ x 11 | * 20 x 24 | 24 x 48 |
|-----------|-----------|-----------|
| * 11 x 14 | * 22 x 28 | 27 x 41 |
| 11 x 17 | 24 x 24 | * 30 x 40 |
| *14 x 22 | 20 x 30 | 36 x 36 |
| *16 x 20 | *24 x 30 | 36 x 48 |
| 18 x 24 | * 24 x 36 | 40 x 60 |

Vertical or Horizontal orientation *Denotes SwingSnap Radius Poster Frames

For additional sizes, visible area and outside frame dimensions, see price and specfications guide



Special tool (supplied) opens tamper resistant frames and allows for easy graphic changes



When your advertisements or printed materials are in a public environment susceptible to tampering or vandalism, Security SwingSnaps can be the answer for a simple, cost effective display solution.

Security tool provided to snap open four frame sides

Satin Silver



Satin Gold




Satin Black



44

➤ SwingSnap[™] Wide-Edge, Front Loading Poster Frames

Want more impact! This 2 1/2" wide edge aluminum frame profile is perfect for displaying & replacing large format posters and signs.



All 4 frame sides snap-open

Double-Sided ceiling frames with radius corners are available. Hooks & chains included







 Only the Pinest* - Only from

 Russell Stovers

Frame Finish: Anodized Silver Insert Size: 24" x 36"



➤ SwingSnap[™] Radius, Front Loading Poster Frames

Snap-open aluminum profile display frames come with beautiful radius corners. Lightweight and simple to use, these frames provide a tight, wrinkle free grip for your posters, signage, or advertisements.

Satin Silver Chrome Corners



Satin Black Black Corners



Satin Gold Bright Brass Corners



Poster Size: 22" x 28" Finish: Light Gold





Outdoor Poster Swing Cases

Built for the outdoors, this attractive metal display case can withstand the elements while presenting and protecting your messages. A continuous hinge and front cam lock provides the support and security your message requires. Interior cork backing can be used to display a variety of printed materials including: posters, menus, announcements and schedules.

PRODUCT INFO

- Three outdoor treated finishes available
 Anodized Silver, Powdercoat Black and Bronze
- ➤ Twelve standard sizes
- ➤ Break Resistant Acrylic provides a clear viewing window
- ► Lockable doors are mounted on full length piano hinges
- ➤ Self sealing natural corkboard
- > Weather-Proof aluminum backing with silicone sealant
- ► Swing Case with Header
 - 6" high white acrylic
 - Black Helvetica lettering with words of your choice
- Swing Case Dimensions (with or without Header)
 - Interior Useable Depth: 5/8"
 - Overall off the Wall Depth: 2"
- Swing Case with Interior Lighting Dimensions (with or without Header)
 - Interior Useable Depth: 1 5/8"
 - Overall off the Wall Depth: 3 1/8"

Weather-Proof Swing Cases give businesses, institutions, corporate and other facilities, a secure lockable display case to communicate and present messages, announcements and menus, outdoors.





Custom header logos available for an additional charge. Must have camera ready artwork or file (High Resolution EPS)

STANDARD SIZES

The sizes shown refer to the viewable area

| 81/2 x 11 | 22 x 28 |
|-----------|---------|
| 11 x 14 | 24 x 36 |
| 11 x 17 | 30 x 40 |
| 13 x 19 | 31 x 31 |
| 18 x 24 | 36 x 36 |
| 19 x 31 | 36 x 48 |

Vertical orientation with single door configuration

For additional sizes and outside frame dimensions, see price and specfications guide or visit our website

CUSTOM OPTIONS

We welcome custom options and modifications. Including:

- Custom sizes: Available up to 48" x 96"
- Horizontal Orientation
- Vinyl Backing For Outdoor Use
- Custom Powdercoat Colors
- Double or Triple Doors





for more Swing Case models, including headers, interior lighting, and multiple door configurations.







Outdoor Letterboard Swing Cases

Attractive metal case can withstand the outdoor elements while protecting and delivering your message. A continuous hinge and front cam lock provides support and security. Interior precision grooved felt backing can be used to display a variety of announcements and messages. Simple directories can be designed with the plastic lettering provided.

METAL



PRODUCT INFO

- Three outdoor treated finishes available
 Anodized Silver, Powdercoat Black and Bronze
- Seven standard sizes
- Break Resistant Acrylic provides a clear viewing window
- ► Lockable doors are mounted on full length piano hinges
- ► Black, vinyl letterboard with precision grooves is standard
- > 3/4" Helvetica letter and number set is included
- ➤ Weather-Proof aluminum backing with silicone sealant
- ► Swing Case with Header
 - 6" high white acrylic
 - Black Helvetica Lettering with words of your choice
- Swing Case Dimensions (with or without Header)
 - Interior Useable Depth: 5/8"
 Overall off the Wall Depth: 2"
- Swing Case With Interior Lighting Dimensions (with or without Header)
 - Interior Useable Depth: 1 5/8"
 - Overall Off the Wall Depth: 3 1/8"



IBM JOB POSTINGS IBM

Custom header logos available for an additional charge. Must have camera ready artwork or file (High Resolution EPS)



 Weep holes are positioned underneath the case to drain any condensation that may build up

CUSTOM OPTIONS

We welcome custom options and modifications. Including:

- Custom Sizes: Available up to 48" x 96"
- Horizontal Orientation
- Custom Powdercoat Colors
- Vinyl letterboard backing comes in 4 alternative colors
- Helvetica & Roman plastic letter/number sets are available in 1/2", 3/4", 1", 2", 3"

Letterboard Swing Cases give businesses, institutions, corporate and other facilities, a secure, lockable, weather-proof display case to present messages, announcements and directory listings in an outdoor setting.

Visit www.Swingframe.com for more Swing Case models, including headers, interior lighting, and a combination of both.





Frame Finish: Anodized Silver Outside Dimensions: 48" x 36"



Swinging Panel Displayers

It's like turning a page in a book! Swinging Panel Displayers and Poster Rack Stands come in a wide selection of sizes and are available as floor units, wall-mounted displays and countertop models. Make the most with your space limitations by displaying numerous printed materials and products including: Posters, Artwork, Announcements, Decals, Maps and Blueprints.

Aluminum Floor & Wall Displayer

These units have strong aluminum panels with an acid-free backing board and anti-static clear overlay.

Top Loading Panels are made of hardened aluminum that provides a durable display for years to come.

POWDERCOAT COLORS

Black, Red, White, Silver, Green, Black/Silver, Sky Blue, Cobalt Blue, Light Gray, Bronze, Bordeaux, Rustic Gray, Green, Antique Copper

5 PANEL SIZES AVAILABLE

22" x 30" (# of panels 15 & 25) 30" x 40" (# of panels 15 & 25) 32" x 42" (# of panels 10 & 15) 40" x 50" (# of panels 10 & 15) 40" x 60" (# of panels 10 & 10)



Wall Displayer



Floor Displayer



50

For more pictures and detailed information visit www.swingframe.com



Classic Floor & Wall Displayer

Classic Displayers have a decorative sewn panel with an acidfree backing board and anti-static clear overlay.

Side Loading Sewn Panels are light weight and ultra quiet when viewing. A selection of popular colors are offered to compliment a wide-range of interiors settings.

POWDERCOAT COLORS

Black, Red, White, Silver, Green, Black/Silver, Sky Blue, Cobalt Blue, Light Gray, Bronze, Bordeaux, Rustic Gray, Green, Antique Copper

Sewn Edge Panel Colors

Black, Pewter, Marino, Claret, Cocoa, Green

4 PANEL SIZES AVAILABLE

19" x 24" (# of panels 15 & 25) 22" x 30" (# of panels 15 & 25) 30" x 40" (# of panels 10 & 15) 30" x 42" (# of panels 10 & 15)



Wall Displayer

ADG Custom Design Services

Whether your facility is small, mid-size, large with multiple locations, a new building or a retrofit, ADG Design Center can provide numerous changeable visual display solutions tailored to match your facility's decor and meet your budget. Our highly capable design staff has the experience to manage one custom design display or can initiate large scale interior visual display design projects.

Our Custom Design Services can help you with:

- Custom Design Solutions
- Design Assistance
- Project Management
- Installation
- Repeat Orders / Follow Up
- Technical Assistance
- Project Development
- ADA Compliance



Wide-range of Materials to meet your display needs:


- Hundreds of Metal profiles in anodized and powdercoat finishes
- Thousands of Wood profiles from Traditional to Contemporary. Stained, Painted, Laminated
- Fabrics & Vinyl
- Hundreds of Matboard Colors/Textures
- Substrates: Wood, PVC, Coroplast, Foamcore, Acrylics, Petg, Sheet Metal, Aluminum, Cork, Mason, Duraplast
- Wood and Metal Laminates

WE START BY LISTENING -

Its important that we fully understand your unique set of problems before we can begin to create a custom solution that will meet all of your requirements. We'll gather all the information that we need to ensure that you will be fully satisfied with your finished display.

OUR TALENTED DESIGN STAFF IS READY TO HELP YOU -

Send us your design ideas and graphics. Our design specialists are available to assist you. Using new silk screening thermal printing and other imaging technologies, our designers can add logos, slogans, and graphics to




promote and enhance your brand.



SWINGFRAME CRAFTSMANSHIP -

Each one of our "Swingframes" are made to order and built for you. We use only the finest quality material, including wood and metal extrusions. Our dedicated craftsmen have the skill to build a display product that you will appreciate for years to come.

Turn the page... Examples of our Custom Display Solutions



Custom Display Ideas and Solutions

A broad range of companies have turned to us – either directly or through their design firms and purchasing agents – to offer solutions to their display challenges. Many have returned to Swingframe Mfg. to repeat an order or for other projects – a testament to our outstanding record of doing excellent work and on time project completion.

We've designed and built over a thousand custom displays...

Shown are just a few of the thousands of custom displays we've designed and built.



52

















Please contact us if you have any specific questions about our services, or how ADG Design Services may serve your visual merchandising, visual communications or retail store fixturing needs.





Design Options Specifier

These selected Matboard colors, Fabrics, and Frame finishes represent just a few of the numerous custom options available to enhance and meet your display needs.



Visit www.swingframe.com to view additional options, finishes, colors and profiles.





151 South Main St., Freeport, NY 11520 Tel: 516-867-1770 Fax: 516-867-7073 info@swingframe.com

Illuminated Displays I Outdoor Swing Cases I Bulletin Boards I Letter Boards I Floorstands I Newspaper Frames



Poster Swingframes I Back-lit Lightboxes I Slim Panel Lightboxes I Shadowboxes I SwingSnap Frames I Top/Side Loaders